### Community- Based Water Security Improvement Planning (CWSIP 2)

Focusing on Strengthening the Community's Resiliency to Climate Risks & Future Water Problems

### **Solomon Islands Context**


















Australian

### **CWSIP 2 - Purpose**

- Build on the skills developed in CWSIP 1 but more on the catchment level & future climate risks to community water system.
- Support communities to prepare for problems caused by <u>climate change and other change</u> (especially population change)
- Revisit the action plan from CWSIP 1 help to redesign, re-enforce it is important, and needs to be documented and progressed.



#### CWSIP 1















#### CWSIP 2

## CWSIP 2 – sequence of key ideas & messages

Remotivate & check on CWSIP 1

Thinking about water futures is important & other communities do this

The catchment of my community – where is it & what affects my water system?

Possible future climate risks (and other) hazards and how they could affect our water system

...and how they could impact the people in a community (inclusive, collective understanding)

It is possible to take action now (other communities do)

Which are the most important changes?

• What types of actions *can* we take?

Which actions will we take?

Updated ACTION PLAN

Community-motivation & ownership & celebration













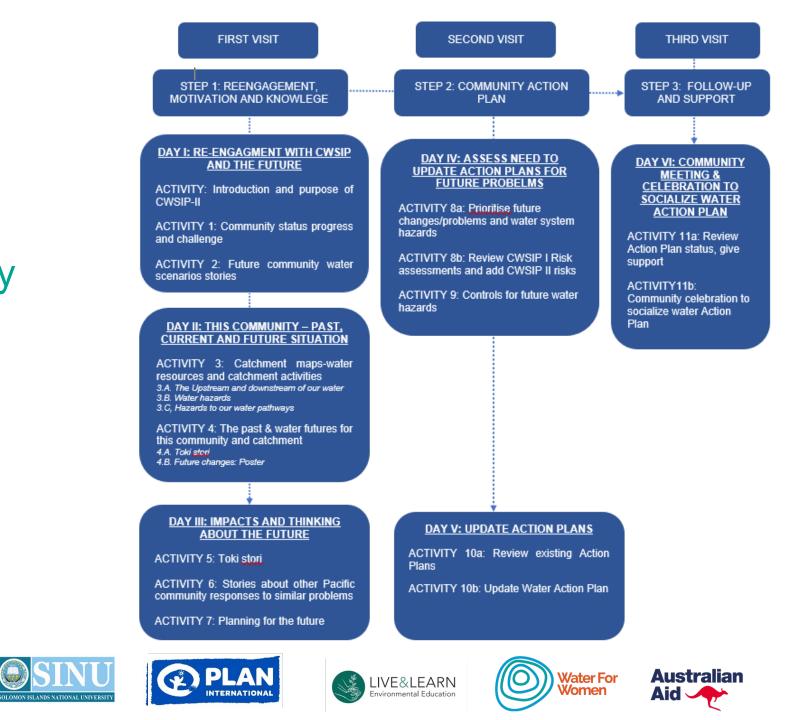
### CWSIP 2 Activity Outline

Griffith

UNIVERSITY

Queensland, Australia

International WaterCentre



# Step 1: Catchment Maps – water resources and catchment activities

















# Step 1: The past & water futures for the community & catchment


- A. Tok stori Learning from the past experiences
- B. Looking into the future

*Poster activity: Participants select two future change* 

Homework: Community Engagement

Impacts and thinking about the Future

Water Impact Tok Stori















### Step 2: Identifying Future Water Problems & Control Actions

#### 8a. Prioritise future water changes/problems & water system hazards

- Community reporting
- Using community future hazard posters (homework) and catchment map
- Highlight/identify most important water problem

#### 8b. Risk assessments approach

- Identify risks (risks-based approach) to water systems causing (serious harm to health or wellbeing)

#### Activity 9 TABLE 3 KIDRON-HEBRON Possible Actions / Ideas where the the Future Water Problems 1. Marc pipeline system along the coast inland, ~ O. Grandwater highly vulnebole to 2. Plan clean up programs to remove duit leaves or rubbish in and outside dam Construet proper covering for dam (lid) Saltwater dange water puplines Fencing of main dam area 5. Repair / Fix any /leakages along the water \*\*\*\* (3). Water supply system aren to system. & stand taps contamination Encourage everyone to work together to +++ (4) > Water day / water shortage maintenance fundraising to pay for proper +++ (5) -> Community water supply system Organise for maintenance work experienced technical people to \*\*\*\* (0) Lack of maintenance of write train participants on how to tenance of their water system. supply system (). Accummulation of sediments / dinties along the pipes t \*+++(8) Low water pressure International

#### 9. Identify possible control actions for future water problems

- discuss examples of the types of actions that can be taken to prevent, reduce and improve water situation now.
- -Choose which actions to take forward

#### 10a. Review existing water action plans

- Are the future water problems that have been identified as priorities already included in the water improvement action plan?
  - Link discussion to the Posters

### **10b. Update Water Action Plan**

\_

- Prioritise, tweak and add new actions to CWSIP1 action plan, to replace CWSIP 1 action plan.













### Step 3: Socializing of Action Plan - Celebration









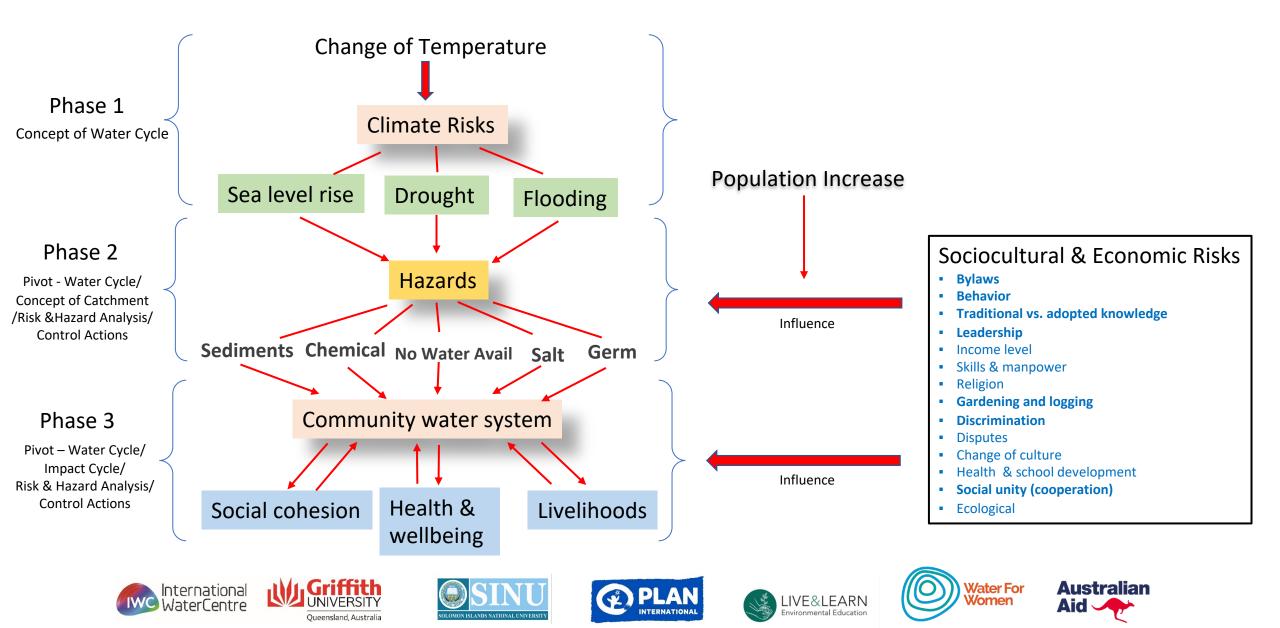








### **Climate Change on Water System Concept**



Thank you. Tagio Tumas.













